Regional Transportation

Senate Transportation Committee

12 2 22 22 22 22 23



January 2023

Chair Charlie Zelle

metrocouncil.org







ontent

Metropolitan Council Overvi Metro Transit Metropolitan Transportation Metropolitan Planning Orga Metro Mobility Other Regional Transit Prov Budget

view	2
	6
n Services	13
anization	18
	22
viders	24
	25

Metropolitan Council Overview



Metropolitan Council



Policy-making, planning, and coordination

17 members appointed by and serve at the pleasure of the Governor

Strategic investments, and services support regional economic vitality

- Create a financially sustainable 21st century • transportation system
- Invest in infrastructure that supports economic • development

Metropolita C ounc

Metropolitan Council

Community Development

Environmental Services

Transportation

Economic Development & Housing Grants MN 473.251

Regional Land Use Planning MN 473.851-867

Housing Services MN 473.195

Wastewater MN 473.511 Surface Water Quality MN 473.157

Water Supply Planning MN 473.1565

Regional Transportation Planning MN 473.146

Transitway Development MN 473.399

Transit Services MN 473.385


Transportation

Planning

- Serves as the region's federally required Metropolitan Planning Organization
- Performs long-range
 transportation system planning
- Shorter term federal transportation funds programming with the Transportation Advisory Board

Transit operations

- Provide, contract for, and coordinate metropolitan transit operations
- Provide financial assistance to other **regional transit providers**





Metro Transit

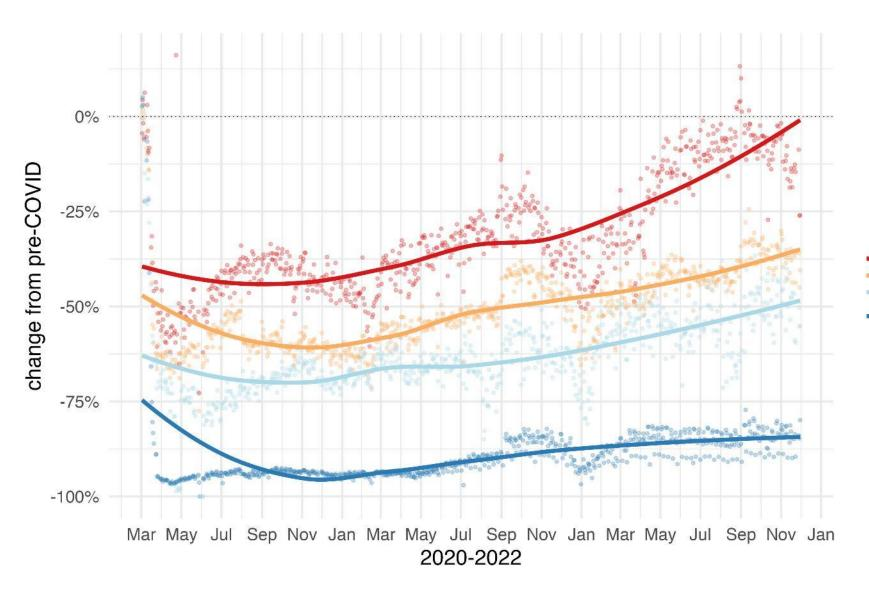


About

- Division of the Metropolitan Council
- Largest transit provider in the region
- Operates bus, light rail, and commuter rail

Metro Transit ridership is rebounding

- Averaging about • 130,000 rides per weekday
- Systemwide, about \bullet 55% of pre-COVID ridership (45% down)



BRT Local bus Light Rail Commuter Express & Northstar

Trip purpose changes during COVID



A 2021 on-board travel behavior survey of the busiest Metro Transit lines found:

- Strong retention of trips for "life maintenance" activities • (shopping, errands, appointments)
- Drop in share of 9 to 5 commutes •
- Drop in trips for social and community purposes
- Similar transit use for trips to school and off-peak work commutes

Full transit network survey results coming 2023

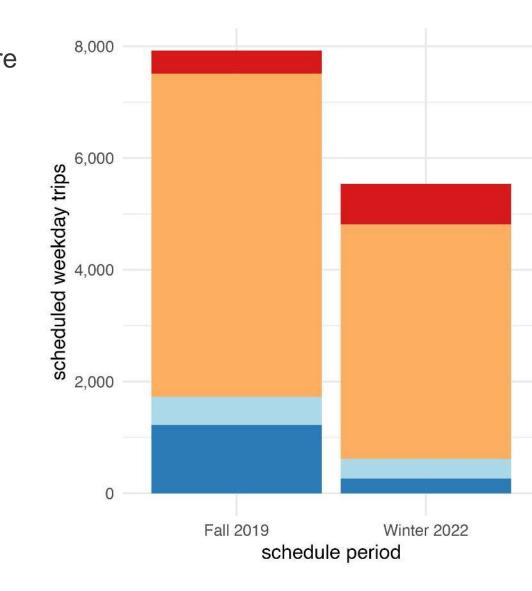
Metropolita Counc

Metro Transit service levels



Current service hours are approximately 68% of 2019 service hours

Recent service reductions due to the shortage of operators

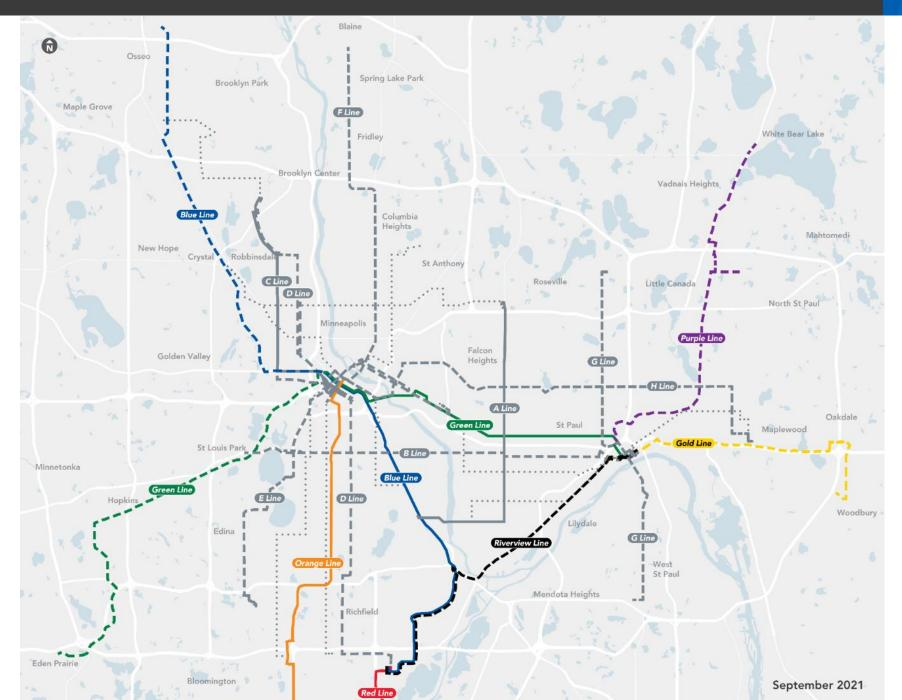




BRT Local bus Light Rail Commuter Express & Northstar

Strengthening the regional transit network

METRO line	Opened/Opening
Blue Line	2004
Green Line	2014
A Line	2016
C Line	2019
D Line	2022
B Line	2024
E Line	2025
Gold Line	2025
Purple Line	2026
F Line	2026
G Line	2025-2030
H Line	2025-2030
Green Line Extension	2027
Blue Line Extension	TBD



Metropolitan Council

11

Additional Metro Transit initiatives

Examples

- Safety & Security Action Plan
- Workforce Recruitment and Development
- Zero Emissions Bus Transition Plan
- Speed & Reliability Program
- Pass Programs, including new U of M Universal Transit Pass



Metropolitan Transportation Services



Transportation Services

Planning

- Serves as the region's federally required Metropolitan Planning **Organization (MPO)**
- Performs long-range ٠ transportation system planning for all modes
- Shorter term federal transportation funds programming

Transit operations

- Provide, contract for, and coordinate metropolitan transit operations
 - Metro Mobility
 - Fixed route bus •
 - Transit Link •
 - Metro Transit micro •
 - Vanpool •

Grants

- Administer transportation
- Provide financial • providers

grants to local agencies and transit operators assistance to local transit

Governed by state and federal law


State Law – Minnesota Land Planning Act (MS 473.146)

"The Council is the designated planning agency for any long-range comprehensive transportation planning...[and] shall assure administration and coordination of transportation planning with appropriate state, regional and other agencies, counties, and municipalities.

Federal Law and Rules

- Metropolitan Transportation Planning 23 USC §134
- National Environmental Policy Act •
- 1990 Clean Air Act and Conformity Rule •
- **Title VI Environmental Justice**

Regional transportation planning




Transportation Policy Plan

- Long-range comprehensive policy plan for transportation
- Represents two of four required regional system plans: • surface transportation and aviation
- Provides guidance on the regional transportation system for developing local comprehensive plans
- Council reviews local plan consistency and • conformance with regional system plans

Metropolita Counc

Transportation Policy Plan

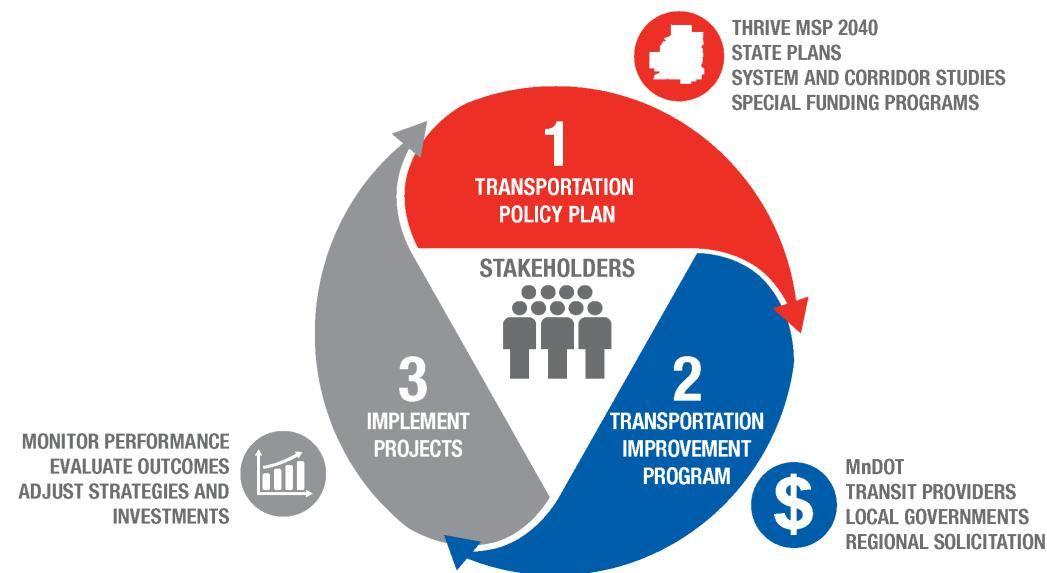


Goals

- Transportation System Stewardship
- Safety and Security •
- Access to Destinations
- Competitive Economy •
- Healthy and Equitable Communities •
- Leveraging Transportation Investments to Guide Land Use

Metropolita Ы Counci

Metropolitan Planning Organization



Transportation Advisory Board



34-member board

- 18 elected officials
 - 10 elected officials appointed by Metro Cities
 - 7 county board members
 - 1 Suburban Transit Association
- 4 agency members
 - Met Council, MnDOT, MPCA, MAC,
- 8 citizen members from each Met Council district
- 4 transportation mode members
 - 2 transit, 1 freight, 1 non-motorized

State Statute 473.146 Subd. 4. Transportation planning

Transportation Advisory Board



Functions

- Provides forum for state, regional and local officials, ۲ transportation providers and community members
- Reviews and comments on regional and statewide plans
- Solicits, evaluates and recommends local and regional projects to receive federal transportation funding
- Recommends the region's Transportation Improvement • Program
 - Includes all regional projects that have federal transportation funds being spent over the next four years.

Metropolitan Transportation Services

Contracted transit operations

- **Fixed route** backbone of public transit
- **Metro Mobility**
 - A shared ride, public transportation service for certified riders who are unable to use regular fixed-route buses due to a disability or health condition.
 - Federal and State: Service guaranteed as a civil right under the Americans with Disabilities Act (ADA); additional state requirements in 473.386
- **Transit Link** Shared-ride public transport where regular route transit is infrequent or unavailable
- **Metro Vanpool** Vanpools have five to 15 people sharing the ride to and from work an average of three or more days a week.
- **Regional Services** includes fleet, technology, grants management, regional policy and provider performance reporting.

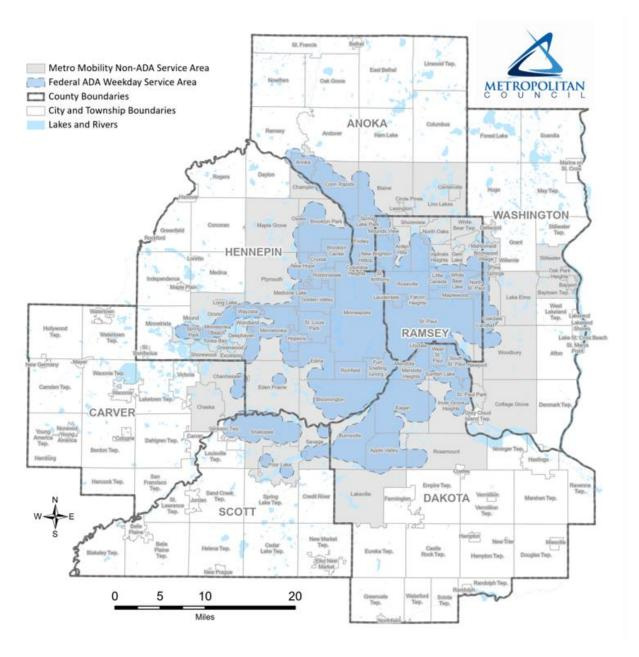






Metropolita C ounc

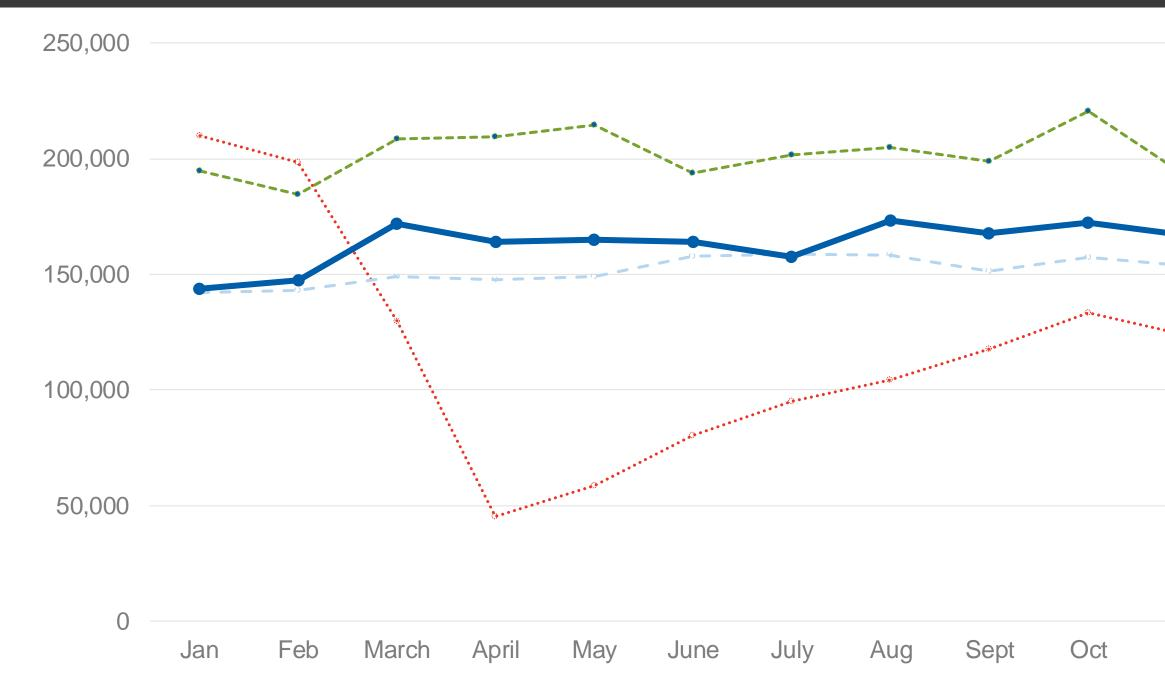
Metro Mobility



Service Areas

- **ADA service area** (light blue area)
 - FTA ADA mandated complementary Paratransit
 - Service provided within ³/₄ mile and similar hours of all-day regular route bus or rail
 - Guaranteed as a civil right
 - Subject to federally required service quality thresholds
 - Zero denials
- **Non-ADA service area** (grey area) ullet
 - Service area fixed by State statute
 - Typically, 1/4 of Metro Mobility rides are non-ADA
 - Ride requests are placed on standby
 - Trip denials allowed depending on system operating capacity

Metro Mobility ridership nears pre-pandemic levels



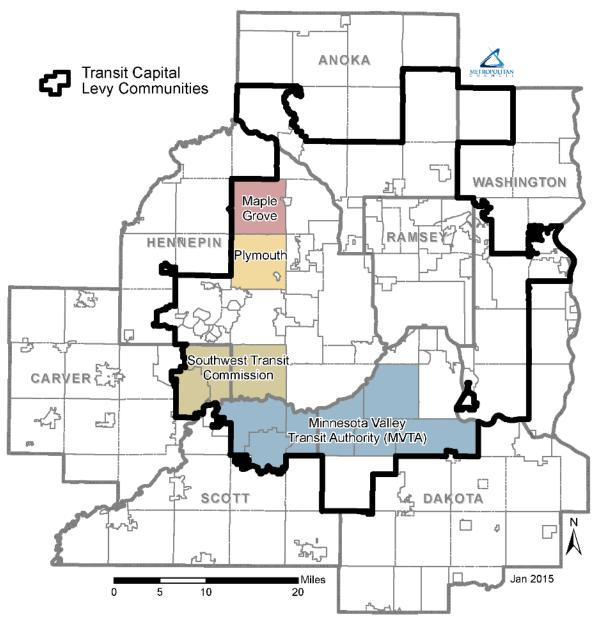
Nov

---- 2020 ---- 2021 ---- 2022

--- 2019

Other regional transit providers

- Minnesota Valley Transit Authority
- SouthWest Transit
- Maple Grove Transit
- Plymouth Metrolink
- University of Minnesota



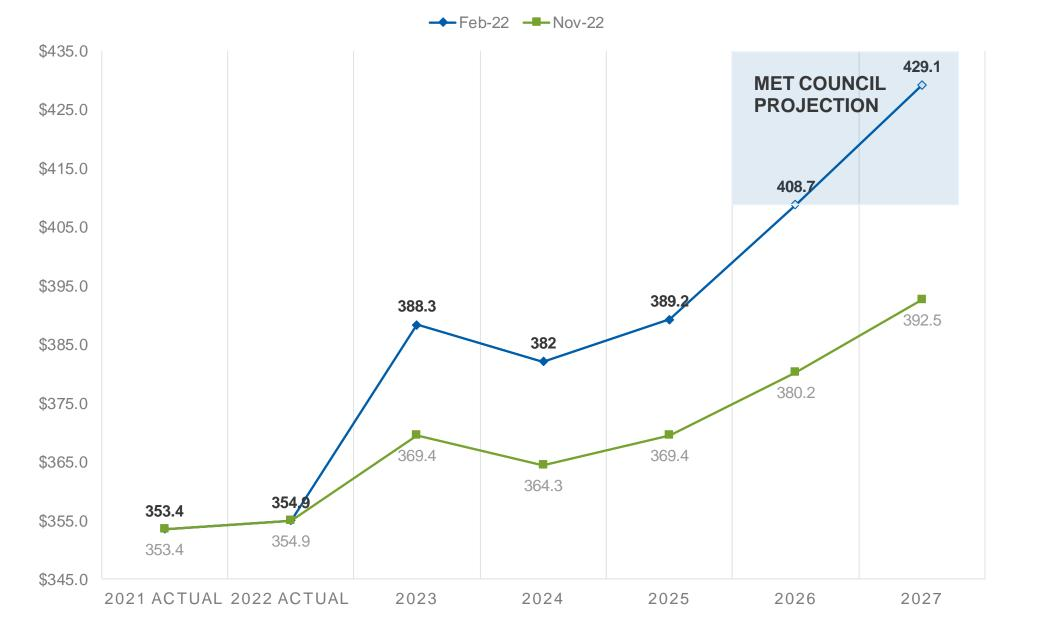


Metropolitan Counci

24

Motor Vehicle Sales Tax revenues

NOV. 2022 VS. FEBRUARY 2022 FORECAST



- forecast
- •

• 5-year total loss of \$121.4M

FY24-25 biennial MVST revenues to the Council and STP's reduced \$37.5 million, or 4.9%, from the Feb.

FY26-27 biennial MVST revenues to the Council and STP's reduced \$65.0 million, or 7.8%, from the Feb. forecast and Council planning estimates

Met Council transportation budget summary


	State Fiscal Years								
Nov 22 Forecast	202	20-2021	2022-2023	202	4-2025	202	26-2027		
Base Revenues for Operations	\$	976.3	\$ 1,111.9	\$ 1	,189.6	\$ 1	1,387.1		
Metro Mobility Forecasted GF Support		-	-		-		228.4		
Operating Expenses		1,149.8	1,228.6	1	.,503.3	-	1,685.9		
Structural Position	\$	(173.5)	\$ (116.7)	\$	(313.7)	\$	(298.8)		
One-Time Funding Solutions:									
Non-Base State Appropriation		36.2	-		-		-		
deral Relief Funds (CARES, CRRSAA, ARP)*		208.1	210.0		207.7		-		
(Add)/ Use of Available Program Reserves		(70.8)	1.0		106.0		38.0		
Transfer MVST to 6-Year CIP		_	(94.3)		-		_		
Financial Position	\$	-	\$-	\$	-	\$	(260.8)		

* Total Federal Funds \$725.8M less CRRSAA Funds \$100M moved to Capital Project



Met Council transportation budget summary without federal funding

	State Fiscal Years							
Nov 22 Forecast	20	20-2021	20	22-2023	20	24-2025	20	26
Base Revenues for Operations	\$	976.3	\$	1,111.9	\$	1,189.6	\$	1,3
Metro Mobility Forecasted GF Support		-		-		-		
Operating Expenses		1,137.6		1,202.5		1,504.4		1,6
Structural Position	\$	(161.3)	\$	(90.6)	\$	(314.8)	\$	(2
One-Time Funding Solutions:							-	
Non-Base State Appropriation		36.2		-		-		
ederal Relief Funds (CARES, CRRSAA, ARP)		-		-		-		
(Add)/ Use of Available Program Reserves		67.5		19.0		(6.0)		
Transfer MVST to 6-Year CIP		-		(94.3)		-		
Financial Position	\$	(57.6)	\$	(165.9)	\$	(320.8)	\$	(3





Charlie Zelle

Met Council Chair <u>charles.zelle@metc.state.mn.us</u>

Mary Bogie

Regional Administrator <u>mary.bogie@metc.state.mn.us</u>

